
CREATIVE FAITH & CO magazine



How to Make a Heart Banner for your Home

PAGE 12

How & Why to Set up a Seasonal Traveler's Notebook

PAGE 7

How to Have a Valentine's Picnic Bible Study date with God

PAGE 18

Hello from Hillary!



I had hoped to get this new magazine completed in the month of February, but due to some crazy life circumstances, that was not able to happen.

I pray these articles encourage and inspire you, though, because it is ALWAYS a good time of the year to focus on God's love and loving others, not just in February!

I am excited to welcome you to the next issue of the Creative Faith & Co. magazine. I pray you love this free digital magazine. It is full of articles, ideas and inspiration. Did you miss our past issues? Click **HERE** to check out the digital magazine archive.

Do you follow Creative Faith & Co. in all the places? Be sure to find us in each spot on the internet for more:

creativefaithco.com
creativefaithco.etsy.com
facebook.com/creativefaithco
facebook.com/groups/creativefaithco
Instagram: @creativefaithco
pinterest.com/creativefaithco
youtube.com/creativefaithco
society6.com/creativefaithco
amazon.com/shop/creativefaithco
Sign up to receive email newsletters:
http://eepurl.com/cxc4DP

If you like this free digital magazine, please consider forwarding it to a friend. Also please consider supporting Creative Faith & Co. by purchasing something in my Etsy shop or one of my journals on Amazon so I can continue creating free content like this. It really helps!

Praying for you and cheering you on as you walk closer to God each day. You are so very loved!

Much love, Hillary

2

Table of Contents

<u>page 5</u>

10 IDEAS ON HOW TO CELEBRATE GOD'S LOVE ALL YEAR LONG

Fun ways to weave love into your everyday life with your family & friends

<u>page 7</u>

HOW TO & WHY SET UP A SEASONAL TRAVELER'S NOTEBOOK

Incorporate these journaling tips

page 8

10 THINGS TO PRAY FOR YOUR SIGNIFICANT OTHER

Why you should life him up in prayer



<u>page 12</u>

HOW TO MAKE A HEART BANNER

Use this DIY to decorate your home

<u>page 14</u>

FAVORITE PINK & RED AMAZON FINDS

Be sure to grab these healthier treats and gift ideas focused on love

<u>page 18</u>

HAVE A VALENTINE'S PICNIC BIBLE STUDY DATE WITH GOD

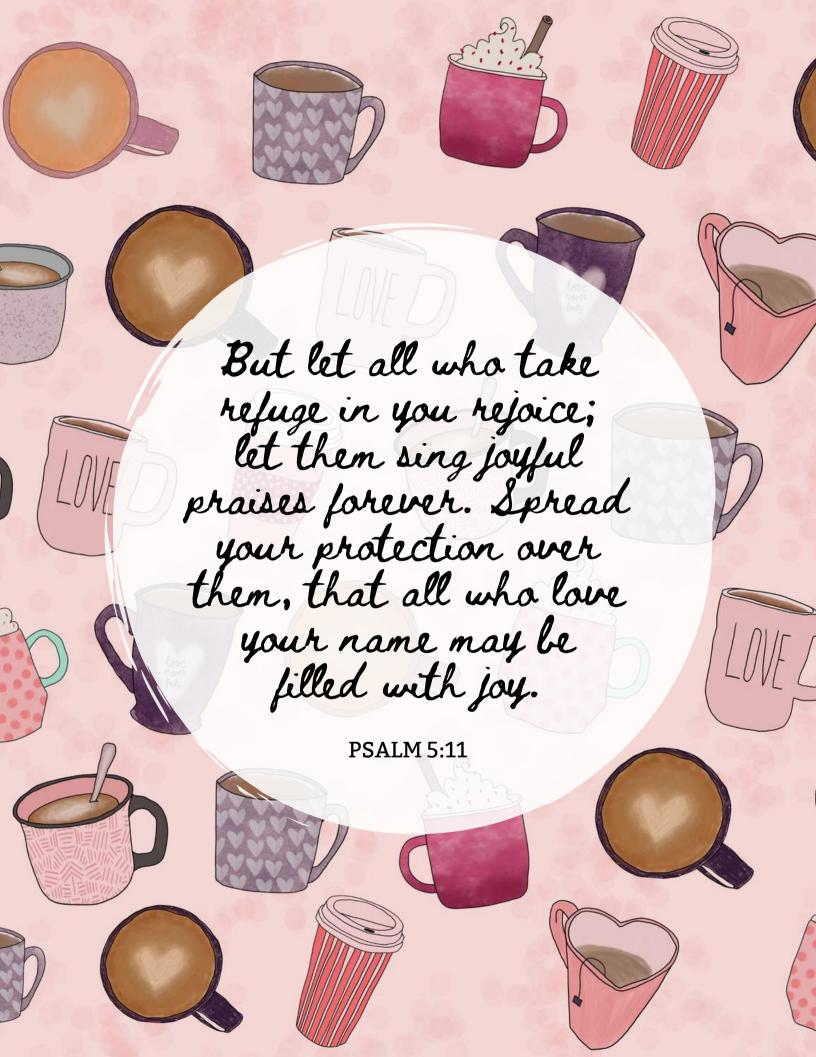
Set apart time to spend with the Lord in a creative and fun way

<u>page 24</u>

LOVE SCRIPTURE WRITING PLAN

Use these verses to learn more about His love for you





Celebrate God's Love all Year Long

IO ideas on how to celebrate love:

- 1. Read Bible verses about God's love at dinner.
- 2. Make a card for someone reminding them about God's love for them.
- 3. Cut fabric in the shape of hearts and adhere to a rock. Scatter around a local park.
- 4. Have a time of prayer for people you love.
- 5. Make a cake or pizza in the shape of a heart to enjoy!
- 6. Love themed Scavenger hunt with treats and gifts
- 7. Love themed Bible verse Scavenger hunt
- 8. Make Valentine's cards for a nursing home
- 9. Watch Charlie Brown Valentine's Day movie
- 10. Have a red and pink meal with items naturally colored! Use tomato sauce or enjoy grapefruit or have a strawberry smoothie. See THIS page in the magazine for some healthier treat ideas.







Are you looking for a love themed printables? I have TONS of great ones available in my Etsy shop. From patterned papers, to cute Valentine's mugs, to Valentine's cards, to pink florals. These pages are ready for you to download, print, and use in your projects!



CLICK HERE
FOR VALENTINE'S
MUGS 2023 PRINTABLE

CLICK HERE FOR PSALMS OF LOVE SCRIPTURE WRITING

CLICK HERE FOR LOVE PRINTABLES & PRODUCTS ROUND UP

Setting Up a Seasonal Traveler's Notebook

One of my favorite things to do each season is set up a traveler's notebook. I love having one spot where my current devotion books and journals can be housed. Having a few projects to focus on for a month/season makes it easier to make progress instead of trying to do all the things!

I like to have some coordinating items in the traveler's notebook so it is easy to take on the go and spend time with the Lord.

What to include?

- Devotion book
- Prayer journal
- Gratitude journal
- Verse card with key verse for the season
- Tag with washi tape that coordinates
- Coordinating printables on white or clear sticker paper
- Pen

CLICK HERE
TO SEE SET UP VIDEO











10 Things to Pray for Your Significant Other

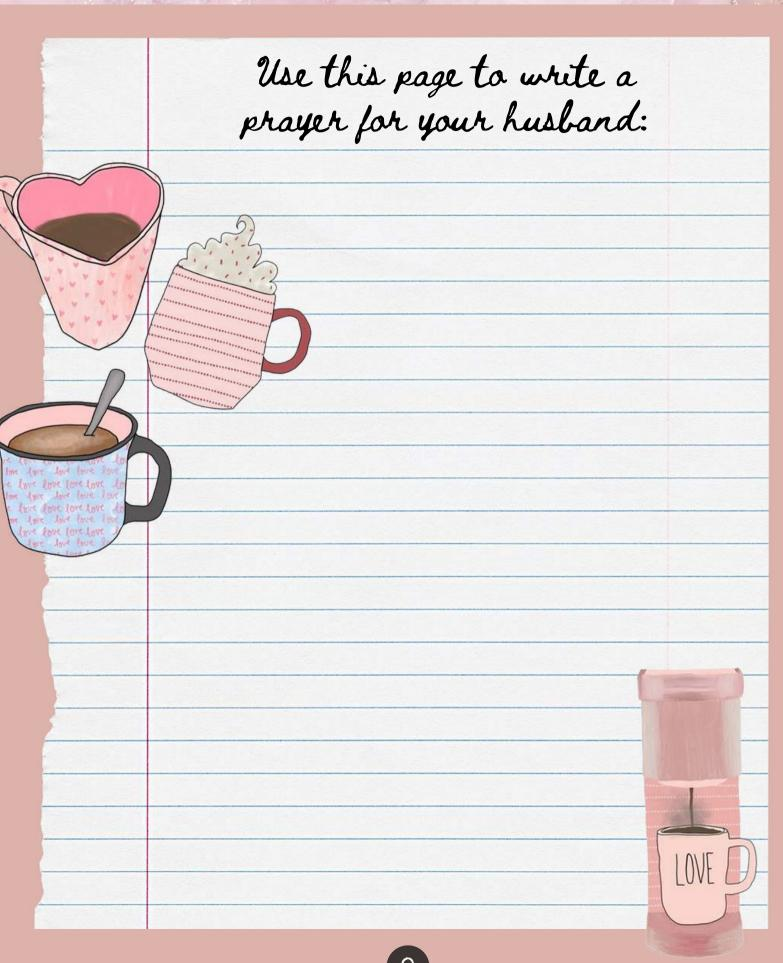
Did you know it is incredibly important to pray for your significant other? Whether you have been married for many years, or if you just started dating, or if you would love to be married sometime... It is always a good time to pray for that man.

Click **HERE** to download the free printable to help you pray for your husband.

Or click **HERE** to purchase the prayer journal for your husband on Amazon.

10 Things to Pray:

- 1. For salvation or if he is a believer, for him to share boldly about his faith
- 2. For God's peace to cover him
- 3. For God's protection
- 4. For good time management
- 5. For his health & wellness
- 6. That he would overflow with joy
- 7. That he would be strong & courageous
- 8. For a desire to read the Bible
- 9. For his love for God to grow
- 10. For his love for you to grow



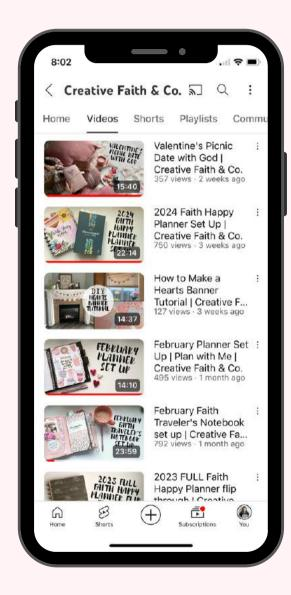


But I trust in Your unfailing love. I will rejoice because You have rescued me.

PSALM 13:5



Have you missed any of the latest Creative Faith & Co. YouTube videos? New ones drop every Monday and Friday!



February faith traveler's notebook set up



Valentine's picnic Bible study date with God



Extravagant love
Bible journaling
process in a traveler's
notebook



CLICK HERE
TO SUBSCRIBE







How to Make a Valentine's Heart Banner

Supplies:

- <u>Creative Faith Valentine's patterned</u> <u>papers printable</u>
- Printer: My favorite is the <u>Epson</u> Ecotank 3760
- Cardstock
- Pencil
- Scissors
- · Hole punch
- Twine, lace, fabric, string to put the hearts on
- Tape

Instructions:

- 1. Print Creative Faith Valentine's patterned papers printable.
- 2. Take a piece of plain cardstock, fold it in half, and draw half a heart shape. Cut and open. This will be your stencil. You can make various sizes.
- 3. Use the pencil to trace the heart onto the patterned papers.
- 4. Time to cut them out! If you fold the patterned paper in half, you can cut once but get two heart shapes.
- 5. Arrange the hearts in the order you want them in for the banner/garland.
- 6. Hole punch on either top side of the heart.
- 7. String them onto the twine, lace, thinly cut fabric, or string.
- 8. Hang and enjoy!









Ideas of where to hang: • Fireplace mantel

- Above kitchen sink
- Above desk
- Above your bed
- Down a hallway
- On a bulletin board

CLICK HERE FOR VALENTINE'S PATTERNED PAPERS

CLICK HERE TO WATCH THE PROCESS IN A VIDEO Favorite Pink, Red & Love-Themed Items on Amazon





<u>5 - Organic cotton blush</u> <u>pillowcases</u>

Swapping out your pillowcase covers is a super easy and cheap way to get a new look in your bedroom.

1 - Pink Lead-Free Water bottle

This water bottle is not only cute but is also lead-free and will help keep you hydrated.

6 - Wooden heart bowl

Loved the natural texture and material of this bowl. Would look great with jewelry and trinkets inside.

2 - Pink mildliner set

<u>Use these highlighters in your</u> <u>Bible study time. These would be</u> <u>great to gift friends, too.</u>

7 - God's Great Love for You picture book

Precious Christian picture book about God's love.

3 - Organic cotton throw blanket

My husband got me the gray version for my birthday, and I love it. Comes in various fun colors.

<u>8 - Be my Valentine Charlie Brown</u>

My husband and I watched this on Valentine's Day. Less stimulating seasonal movie!

4 - Brambly Hedge Winter Story

<u>Precious picture book to use in</u> <u>the winter months. They also</u> <u>have one for each season.</u>

<u>9 - Fierce Hearted book</u>

One of my favorite books, and it goes along with the love theme perfectly.

Healthier Treats on Anazon









Jouch ary victure to shape,















5 - Nature's colors pink sprinkles

Add these naturally colored sprinkles to your cookies and cakes.

1 - Red Vines Made Simple

Made using natural flavors and colors. Get the same soft texture as the classic Red Vines candy with a better-for-you twist.

6 - Pique Tea

This tea comes without a tea bag for less toxic tea time experience.

Promotes calm and rejuvenation.

2 - Healthy Hot Chocolate Mix

This hot chocolate has adaptogenic mushrooms to help combat stress while tasting amazing.

7 - Yum Earth Pops

Also dyed naturally and taste amazing. My husband LOVES these.

3 - Unreal milk chocolate gems

Similar M&Ms but way healthier for you. Made using colors from all-natural veggies such as spirulina and beets. Taste great!

8 - Cocomels Coconut Milk Caramels

<u>Super delicious and healthier</u> <u>caramel treat option.</u>

<u>4 - Unreal dark chocolate</u> <u>almond butter cups</u>

<u>Healthier version of Reese's cups.</u> <u>Less sugar and toxins.</u> CLICK HERE
FOR MORE AMAZON
LOVE THEMED ITEMS
AND TREATS



Have a Valentine's Picnic Bible Study Date with the Lord

Do you love going on dates?

Recently, I was thinking about how fun it is to go on dates with my husband. I love an opportunity to get all dressed up. It is sweet to anticipate having meaningful conversation and doing something different together. I always feel so loved and cherished and adore setting aside time to spend with someone I love and who is an important part of my life.

I was thinking about how my relationship with the Lord should be even stronger than my relationship with my husband. I should crave spending time with God, reading His Word, praying.

So, I set up a cute picnic date in the living room with God. I want to encourage you to do the same thing! Keep reading to learn more.

Step 1: Get dressed up if you want! I took time to put on a cute dress and sweater and do my hair.

Step 2: Gather your Bible study supplies. I used my prayer and gratitude journal, my Extravagant Love devotion book, my Psalms of love Scripture writing plan in a faith Happy Planner, my Bible, some stickers, printables, highlighter and pen. I put them all in a cute basket.

Step 3: Set up! Since it was winter when I did this, I had an inside picnic by the fireplace in my house. I put down several quilts and pillows to make it comfortable. I also picked up some special treats: macarons, cookies & naturally dyed gummies. I made a hot chocolate, too, of course.

Step 4: Enjoy your date with the Lord! Spend time in prayer, reading the Bible, reading a devotion book, and documenting your gratitude to the Lord. What is He speaking to you through His word? What themes and messages are jumping out at you? Document them!

You could also do this same thing at a local park, restaurant, coffee shop, the beach, a lake... The options are endless! Be sure to send me a picture on Instagram if you do this. I would love to see. @creativefaithco





CLICK HERE
TO WATCH THIS
COORDINATING
YOUTUBE VIDEO

Surely your goodness and unfailing love will pursue me all the days of my life, and I will live in the house of the Lord forever.

•••••••

.........

.......

PSALM 23:6

................

Extravagant Love devotion book

Did you know I have a whole devotion book about God's love? It is available on Amazon and comes with 12 devotions about themes of God's forgiveness, love and grace. Topics include reflecting on Jesus' death on the cross, sacrificial love, washing feet, banner of love and more. Devotions are on the left side of the page, and the right page is blank for taking notes, writing out Bible verses, and getting creative.

Each devotion also comes with 3-5 creative questions to help you dive deeper into understanding and reflecting on the content. There are blank pages between each devotion to give you space to paint, draw, and doodle your way through what God teaches you. There's a bonus playlist of songs at the front, and a chart at the back to reflect on an overview of what you learned each day.

Sample prompt: Illustrate a Band-Aid or a broken heart. Reflect about how much you are in need of a Savior.







CLICK HERE
TO PURCHASE
DEVOTION BOOK ON
AMAZON

Love themed Bible journaling pages for inspiration













Reviews & Testimonials





Hillary is amazing....I have never did scripture writing or read the bible from the beginning and she is teaching me through her printables and videos. Hillary is truly a gift from God to me. I started this journey in November and absolutely love journaling thanks to her and the tools she supplies.

Patty from South Carolina





My new go-to pen for Journaling! The gel ink glides so nicely!

Megan from Ohio





I wanted this cute hearts digital. Love the colorful hearts that can be used in multiple projects throughout the year. I plan to use them in my journal and devotionals. The digital is easy to use. I am sure to purchase more items from this shop in the future.

Adrienne from California







Love Scripture writing plan:

Use these Bible verses to read and study and learn more about God's amazing love.

- Psalm 6:4
- Psalm 36:5
- Psalm 59:16
- John 3:16
- Ephesians 5:1-2

Do you love learning about Lod's love? Check out these coordinating printables:

CLICK HERE
TO DOWNLOAD PSALMS
OF LOVE SCRIPTURE
WRITING PLAN

CLICK HERE
TO DOWNLOAD PSALMS
OF LOVE 3X3 VERSE
CARDS

CLICK HERE
TO DOWNLOAD FRUIT
OF THE SPIRIT: LOVE
SCRIPTURE WRITING
PLAN



Do you feel alone and far from God? Do you need to learn how to organize and track your prayers? Do you want to be more consistent in your prayer life? I have a solution for you! Join the Creative Faith Prayer Journaling Course!



The Prayer Journaling Online Course comes with:

- 8 lessons in video format including a replay of a live prayer journaling workshop
- 11-page PDF of PowerPoint slides
- 26-page prayer journaling digital magazine
- 11 pages of printables & patterned papers to use

CLICK HERE
TO LEARN MORE

CLICK HERE TO JOIN

25



Don't Forget: You are So Very Loved

Several years ago I created this free printable to remind people they are so very loved. You can print these journaling cards and use them in your planner or journaling Bible. You can also print them and give them to others. Make a plate of cookies for your neighbors and add one on to the top of the cookie stack. Heading to a restaurant? Consider putting one on the bathroom mirror, or on a shopping cart at your local grocery store. You never know how God will use this reminder to encourage someone. You are so very loved!



Your unfailing love, O Lord, is as vast as the heavens; your faithfulness reaches beyond the clouds. Psalm 36:5

CLICK HERE
TO DOWNLOAD THIS
FREE PRINTABLE

Did you like this digital magazine? I have several other free issues on my website!

TAP HERE TO SEE THEM ALL!

december 2022



TAP HERE TO DOWNLOAD

february 2023



TAP HERE TO DOWNLOAD



TAP HERE TO DOWNLOAD



TAP HERE TO DOWNLOAD

august 2023











